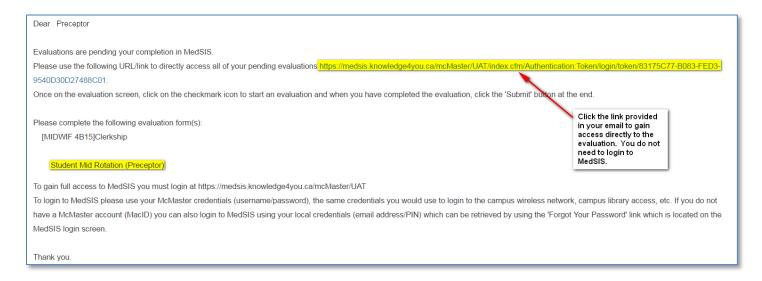
## How to Complete Student Evaluations in MedSIS – Preceptors (Midwifery Education Program)

At the mid-point and end of rotation for Clinical Midwifery courses, preceptors and tutors will be required to complete their evaluations of students in MedSIS. The purpose of this document is to provide detailed instructions for preceptors who will need to complete mid-rotation and final evaluations on students.

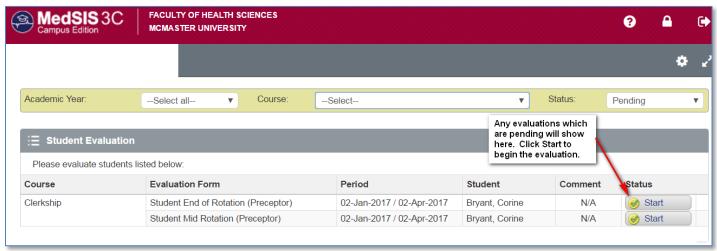
## **Completing Evaluations in MedSIS**

At the mid-point and end of the rotation, preceptors will receive an email from <a href="medsis@mcmaster.ca">medsis@mcmaster.ca</a>, notifying them that an evaluation is ready to be completed.

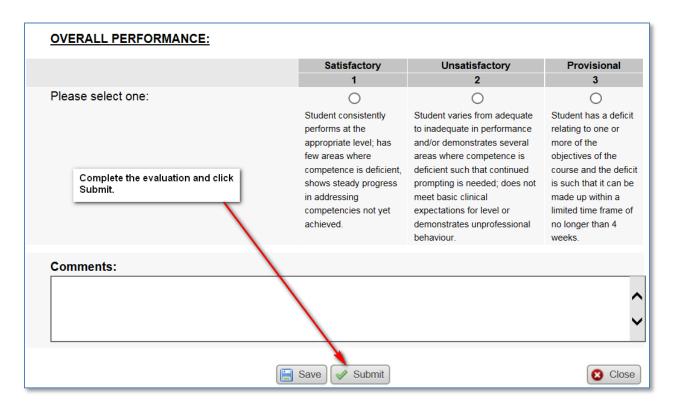
1. Click the link in the email (as shown below) to gain access to the evaluation. You do not need to login to MedSIS to complete your evaluations.



2. Click Start to begin completing the pending evaluation.



3. Complete the evaluation and click Submit. You also have the option of starting the evaluation and clicking Save, then submitting the evaluation at a later time.



Once you click Submit, the evaluation is now complete and the student will have access to it. If you have any questions or difficulties with this process, please contact MedSIS support at <a href="mailto:medsis@mcmaster.ca">medsis@mcmaster.ca</a>