



Preceptor Payment Registration

Target Audience: Supervisors

Updated August 24, 2023





PAYMENT BACKGROUND

The preceptor payment solution is a joint project between McMaster University's Faculty of Health Sciences and the Accounts Payable department.

Preceptor payments are paid within a monthly pay cycle. The payments will be made through an electronic funds transfer (EFT) or direct deposit. Cheques will no longer be issued for preceptor payments. In order to be paid through EFT, you will be required to complete payment registration and provide banking information (please see "How to Register Your Payment Profile" below).

The banking details collected in this process are stored securely and treated as confidential, being used for the sole purpose of defining an EFT process with Accounts Payable. **Please do not send confidential banking via email.**

In addition, for added security before a full payment can be processed, a **one-time \$1 payment or pre-note will be made to your account**. This payment must be confirmed in order to complete the EFT registration. This payment will only occur when banking information has been added or changed. It will run approximately one to two weeks prior to the release of your funds. An e-mail will be sent out notifying you that it has been released to your account and how you can confirm the payment.

Preceptor payments cannot be made until you complete the payment registration.

**For the full payment registration process, please see "Payment Profile Registration Process" below.

PAYMENT PROFILES

The payment registration process will allow you to define up to three different payment profiles.

Corporate Profile – If you are incorporated as a Medical Professional Corporation (MPC), then select the Corporate Payment Profile. Payments directed to this profile will be paid to the corporation. This income is HST inclusive. As this is not considered personal income, no T4A will be produced.

Individual Payment Profile – If you are not defined as an MPC or part of Group, then you will be paid as an individual. This profile requires you to provide a SIN number and all payments made through this profile are considered personal taxable income. As a result, you will receive a T4A from McMaster University Accounts Payable.

Group Profile – Groups are incorporated and have a primary supervisor that is responsible for the group. This income is HST inclusive. It is not considered personal income and therefore no T4A will be produced.

If you are a:

Primary Supervisor of the Group: As the primary supervisor, you will need to confirm the group when you
register this profile and update the banking information. You will be the only member of the group to receive
invoices associated with the groups payments. If your group has a Finance Manager that handles the banking
information, we ask that you work collaboratively with them to fill out this banking information through your
primary MedSIS account.

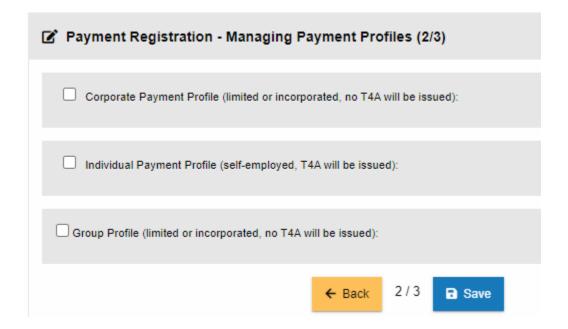




Please note: If you do not see your group in the drop-down during registration, you will need to request the addition of this group through the payment administrator, specifically through the preceptor.payments@mcmaster.ca email. Please include the following information:

- The group name/location/contact Information (i.e. telephone and email)
- The primary supervisor of the group (i.e. the person responsible for registration and associated invoices)
- The members of the group and their associated email addresses

If you define MORE than one payment profile, you will need to choose a default payment profile which will be applied to all payments. If you have multiple payment profiles, you will need to inform the appropriate parties to ensure they override your default profile when necessary.

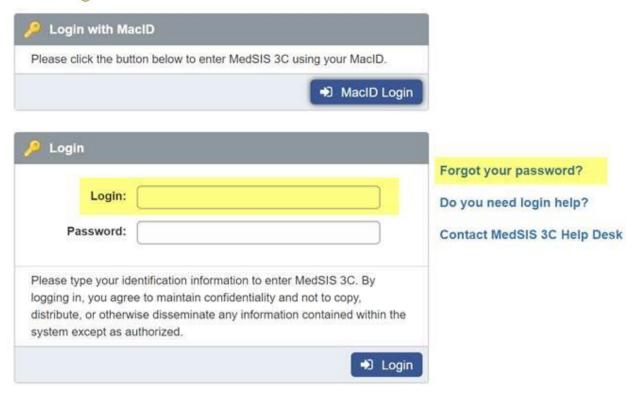


How to Register your Payment Profile


1. Login to MedSIS (https://medsis.mcmaster.ca/index.cfm/Authentication:Main/index). Your login to MedSIS is the email address this message was sent to. If you do not remember your password for MedSIS or this is your first time logging in, use the "Forgot your password?" link and a password reset email will be sent to you.







2. Once you have logged into MedSIS, you will see the option (on the left-hand side menu) called 'Payment Profiles.' Once you select this option, you will be re-directed to the payment module.



3. Once in the payment module, select the button for 'Payment Registration' and follow the steps.



NOTE: All pre-existing Accounts Payable profiles were uploaded into MedSIS, so you may find you already have a payment profile. These profiles must still be updated with contact and banking information.





PAYMENT PROFILE REGISTRATION PROCESS

- Step 1: Register your payment profile information through MedSIS
- Step 2: Payment profile information will be sent to McMaster Accounts Payable for verification
- Step 3: Once verified, a \$1 test payment will be processed to the account provided
- Step 4: An email will be sent to you asking to confirm if you have received the test payment.
- Step 5: Once confirmed, full payments will be processed in the monthly cycle.
- **This registration process is only required once, unless you update your banking information. The first payment in the system can take up to two months to be processed.

QUESTIONS?

If you have any questions or difficulties with this process, please contact Preceptor Payments at preceptor.payments@mcmaster.ca